## Year 6

# Monday 6<sup>th</sup> July 2020 Maths

LO: Ratio Revision





### <u>The video of this lesson is available here – Summer</u> <u>Term – Week 10 - lesson 1</u>

This link works on the printable version and is available above the PowerPoint.


You will need to watch this video to learn the skills you need in this lesson.





The independent work continues on the next two slides. There are 7 questions and 1 extension.

(Espanol - siete preguntas y una extensión)



The chili suggests a good starting point depending on how confident you are feeling.

If you have time you can complete all the independent work!

#### White Rose Maths

#### Introducing the ratio symbol

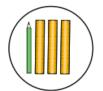
The ratios show shaded parts to non-shaded parts. Match the ratios, statements and bar models. 2:3 five to two 5:2 three to two 2:5 two to three 3:2 two to five The ratio of purple It is 4:5 to yellow is 5:4 Mo Alex Who is correct? \_ Explain your answer.

3	Dani has some counters, cubes and marbles.
	Complete the sentences.
	The ratio of counters to marbles is :
	The ratio of marbles to cubes is :
	The ratio of cubes to counters is :
	The ratio of counters to cubes is :
	The ratio of counters to cubes to marbles is : ::
4	Brett has drawn some triangles and squares.
	The ratio of triangles to squares is 1:3
	a) Are there more triangles or more squares?
	Explain how you know.
	b) Brett has drawn more than 10 shapes.
	Draw what Brett might have drawn.





Here are some rulers and some pencils.





a) What is the ratio of pencils to rulers?



b) Here are some more rulers and pencils.









The ratio of pencils to rulers is the same as in part a).

Ron

Ron is wrong because there are more pencils and more rulers.




Dora

Who is correct? \_\_\_\_\_

Explain your answer.

The ratio of horses to chickens in a field is 2:5

Here are the horses. Draw the chickens.



Shade squares so that the ratio of shaded to non-shaded squares is 1:4

1)
----





#### Ext:

A box contains dark, white and milk chocolates.

 $\frac{3}{8}$  of the box are dark chocolates.

 $\frac{1}{2}$  of the box are milk chocolates.

The rest are white chocolates.

What does each ratio represent?

a) 1:3

b) 4:1

c) 3:5













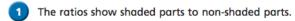
The next two slides contain the answers should you wish to check you work and reflect on what you understand.



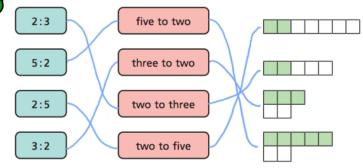




#### Introducing the ratio symbol



Match the ratios, statements and bar models.









Who is correct? Mo

Explain your answer.

There are 5 purple and 4 yellows.



Dani has some counters, cubes and marbles.

Complete the sentences.



The ratio of counters to marbles is





The ratio of marbles to cubes is





The ratio of cubes to counters is

3	:	5
---	---	---



The ratio of counters to cubes is

5	:	3
	ш	



The ratio of counters to cubes to marbles is

4

Brett has drawn some triangles and squares.



The ratio of triangles to squares is 1:3

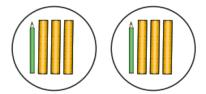
For every	1 triando	there are	S souares.
	J		

b) Brett has drawn more than 10 shapes.
Draw what Brett might have drawn.



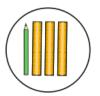






a) What is the ratio of pencils to rulers?

- 1:3
- b) Here are some more rulers and pencils.









The ratio of pencils to rulers is the same as in part a).

Ron

Ron is wrong because there are more pencils and more rulers.



Dora

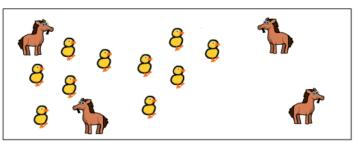
Who is correct? \_\_\_\_\_\_

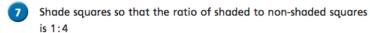
Explain your answer.

There are still 3 rules for every 1 percil.

6 The ratio of horses to chickens in a field is 2:5

Here are the horses. Draw the chickens.







#### Ext:

A box contains dark, white and milk chocolates.

- $\frac{3}{8}$  of the box are dark chocolates.
- $\frac{1}{2}$  of the box are milk chocolates.

The rest are white chocolates.

What does each ratio represent?

a) 1:3

white to dark

b) 4:1

c) 3:5

dark to not dark



